



ENVIRONMENTAL PRODUCT DECLARATION

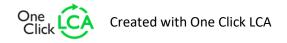
IN ACCORDANCE WITH EN 15804+A2 & ISO 14025 / ISO 21930

Orivent 70 Facade Smoke Ventilation Hatch NSHEV Kera Group Oy



EPD HUB, HUB-2217

 $Published \ on \ 01.12.2024, \ last \ updated \ on \ 01.12.2024, \ valid \ until \ 01.12.2029.$









GENERAL INFORMATION

MANUFACTURER

Manufacturer	Kera Group Oy
Address	Käkeläntie 41, , 16300, Orimattila, , FI
Contact details	info@keragroup.fi
Website	https://www.keragroup.fi/fi/keragroup/

EPD STANDARDS, SCOPE AND VERIFICATION

EI D STANDANDS, SCOTE	AND VERNITCATION
Program operator	EPD Hub, hub@epdhub.com
Reference standard	EN 15804+A2:2019 and ISO 14025
PCR	EPD Hub Core PCR Version 1.1, 5 Dec 2023
Sector	Construction product
Category of EPD	Third party verified EPD
Parent EPD number	-
Scope of the EPD	Cradle to gate with modules C1-C4, D
EPD author	Lassi Nieminen Kera Group Oy
EPD verification	Independent verification of this EPD and data, according to ISO 14025: ☐ Internal verification ☐ External verification
EPD verifier	Lucas Pedro Berman, as an authorized verifier acting for EPD Hub Limited

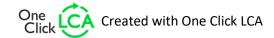
The manufacturer has the sole ownership, liability, and responsibility for the EPD. EPDs within the same product category but from different programs may not be comparable. EPDs of construction products may not be comparable if they do not comply with EN 15804 and if they are not compared in a building context.

PRODUCT

Product name	Orivent 70 Smoke Ventilation Hatch
Additional labels	-
Product reference	-
Place of production	Hevostie 6 Oriville factory
Period for data	2023
Averaging in EPD	Multiple products
Variation in GWP-fossil for A1-A3	+10,28/-10,49 %

ENVIRONMENTAL DATA SUMMARY

Declared unit	1 kg
Declared unit mass	1 kg
GWP-fossil, A1-A3 (kgCO₂e)	9,34E+00
GWP-total, A1-A3 (kgCO ₂ e)	9,23E+00
Secondary material, inputs (%)	1.62
Secondary material, outputs (%)	74.7
Total energy use, A1-A3 (kWh)	53.4
Net freshwater use, A1-A3 (m³)	0.2



2





PRODUCT AND MANUFACTURER

ABOUT THE MANUFACTURER

Kera Group Oy is a company based in Orimattila that manufactures plastic products for the construction industry. The company's expertise is focused on various daylight solutions and fire safety-enhancing smoke ventilation systems. The main products include smoke vents, roof domes, and various home and living solutions such as light-transmitting roofing sheets, terraces, and terrace glazing.

PRODUCT DESCRIPTION

ORIVENT 70 models are wall-mounted models suitable for all kinds of industrial construction, public construction and e.g. stairwell. ORIVENT 70SL is suitable for many places where daylight is not necessary.

- Tested and CE marked according to EN 12101-2 standard
- Available with 3K energy glazing Orivent 70SI-m and closed with PIR insulation Orivent 70SL-m
- Motorized chain opener, German manufacturer D+H Mechatronic AG
- Operating voltage: 24 VDC or 230 VAC
- Slender opening design, minimal space requirement
- Low power consumption: 1.0 A (24 VDC) and 65 W (230 VAC) for standard size products
- The opener is delivered installed in the door
- Opens and closes from the smoke exhaust button
- Suitable for both smoke extraction and daily ventilation
- Fire class B60030
- Wind load in closed position WL 1500
- Reliability Re 1000
- The lowest operating temperature is 0°C
- Chain opener protection class IP 32
- Wind pressure resistance C3

- Cold-cut aluminum profile with urethane filling
- Outward opening, bottom-hinged and single-leaf
- Entirely powder-coated structure in RAL colors
- Standard shades RAL 3009, 7016, 7024, 7040, 7045, 8019, 8025, 9005, 9006, 9007, 9010 and RR 750
- Ask our sales about other RAL colors
- Minimum outer dimension of the frame 590x590, maximum frame external dimensions 1990x1190 mm (width x height)
- Suitable for the most common exterior wall structures
- For dry and heated buildings
- Stairways
- 1190x1190 mm hatch/window opening area 1.08 m² and an aerodynamic surface area of 0.60 m²
- Rain resistance E1200
- Breathability 4

Further information can be found at https://www.keragroup.fi/fi/keragroup/.

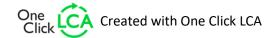
PRODUCT RAW MATERIAL MAIN COMPOSITION

Raw material category	Amount, mass %	Material origin				
Metals	88,85	EU, Asia				
Minerals	0					
Fossil materials	11,15	EU, Asia				
Bio-based materials	0					

BIOGENIC CARBON CONTENT

Product's biogenic carbon content at the factory gate

Biogenic carbon content in product, kg C	0.009167
Biogenic carbon content in packaging, kg C	0.795







FUNCTIONAL UNIT AND SERVICE LIFE

Declared unit	kg
Mass per declared unit	1 kg
Functional unit	
Reference service life	

SUBSTANCES, REACH - VERY HIGH CONCERN

The product does not contain any REACH SVHC substances in amounts greater than 0.1% (1000 ppm).





PRODUCT LIFE-CYCLE

SYSTEM BOUNDARY

This EPD covers the life-cycle modules listed in the following table.

Pro	duct si	tage		mbly age			U	se sta	ge			E	nd of l	ife sta	ge		Beyond the system boundaries				
A1	A2	А3	A4	A5	В1	В2	В3	В4	В5	В6	В7	C1	C2	С3	C4	D					
×	×	×	×	×	MND	MND	MND	MND	MND	MND	MND	×	×	×	×	×					
Raw materials	Transport	Manufacturing	Transport	Assembly	Use	Maintenance	Repair	Replacement	Refurbishment	Operational energy use	Operational water use	Deconstruction/ demolition	Transport	Waste processing	Disposal	Reuse	Recovery	Recycling			

Modules not declared = MND. Modules not relevant = MNR

MANUFACTURING AND PACKAGING (A1-A3)

The environmental impacts considered for the product stage cover the manufacturing of raw materials used in the production as well as packaging materials and other ancillary materials. Also, fuels used by machines, and handling of waste formed in the production processes at the manufacturing facilities are included in this stage. The study also considers the material losses occurring during the manufacturing processes as well as losses during electricity transmission.

The frames of the wall hatch are made of extruded and anodized aluminum. The cover is a metal sheet with a rubber seal attached to it. The frames and the cover are painted with powder paint. The components are manufactured in several locations

within Europe and some smaller parts in China and delivered to the Orimattila production facility.

The manufacturing process includes cutting, bending, assembly and finally packaging. These processes require electricity and heating. Wooden pallets and packaging plastic are used as packaging materials when transporting the finished product from the factory.

TRANSPORT AND INSTALLATION (A4-A5)

Transportation impacts occurred from final products delivery to construction site (A4) cover fuel direct exhaust emissions, environmental impacts of fuel production, as well as related infrastructure emissions.

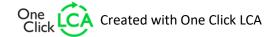
Average distance of transportation from production plant to building site is assumed as 292 km and the transportation method is assumed to be a lorry. To be conservative, empty returns are included in this study as implemented through an average load factor in the Ecoinvent transport datapoints. Transportation does not cause losses as product is packed properly. Environmental impacts from installation into the building include waste packaging materials (A5) and release of biogenic carbon dioxide from wood pallets/cardboard boxes. The impact of material production, its processing and its disposal as installation waste are also included. The battery-powered energy consumption used in installation is discarded due to low power consumption.

PRODUCT USE AND MAINTENANCE (B1-B7)

5

Routine maintenance includes checking functionality, and any emissions are negligible. Maintenance inspection is part of the general inspection of the building. Therefore, these modules have been left out of consideration. Sometimes parts may be replaced if they are broken, but it depends on the application and the technology installed in the product.

Air, soil, and water impacts during the use phase have not been studied.







PRODUCT END OF LIFE (C1-C4, D)

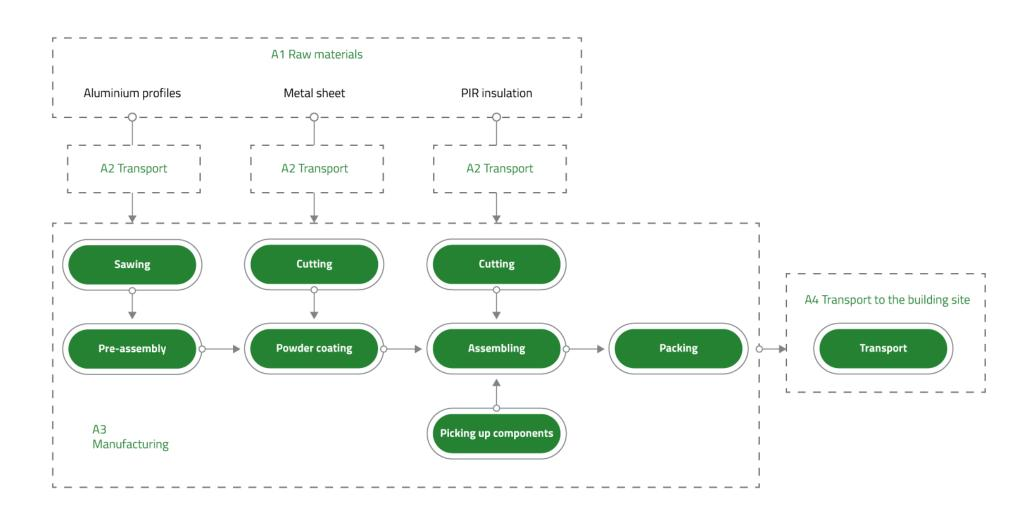
Consumption of energy in de-construction process is considered. The battery-powered energy consumption used in disassembly is discarded due to low power consumption. It is assumed that the waste is collected separately and transported to the waste treatment center. Transportation distance to treatment is assumed as 50 km and the transportation method is assumed to be lorry (C2). Module C3 accounts for energy and resource inputs for sorting and treating these waste streams and incineration with energy recovery. Additionally, waste that is landfilled is included in Module C4.

This is a conservative model for Finland, as according to statistics.





MANUFACTURING PROCESS







LIFE-CYCLE ASSESSMENT

CUT-OFF CRITERIA

The study does not exclude any modules or processes which are stated mandatory in the reference standard and the applied PCR. The study does not exclude any hazardous materials or substances. The study includes all major raw material and energy consumption. All inputs and outputs of the unit processes, for which data is available for, are included in the calculation. There is no neglected unit process more than 1% of total mass or energy flows. The module specific total neglected input and output flows also do not exceed 5% of energy usage or mass.

ALLOCATION, ESTIMATES AND ASSUMPTIONS

Allocation is required if some material, energy, and waste data cannot be measured separately for the product under investigation. All allocations are done as per the reference standards and the applied PCR. In this study, allocation has been done in the following ways:

Data type	Allocation
Raw materials	No allocation
Packaging material	Allocated by mass or volume
Ancillary materials	Allocated by mass or volume
Manufacturing energy and waste	Allocated by revenue

AVERAGES AND VARIABILITY

Type of average	Multiple products
Averaging method	Representative product
Variation in GWP-fossil for A1-A3	+10,28/-10,49 %

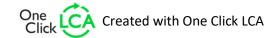
Variation GWP -fossil with max is +10,28 % and minimum -10,49 %.

The Orivent 70 is made in various sizes. The sizes presented here are min. 590x590, max. 1990x1190, and representative 990x990. The calculations have been made based on the representative size. The process and raw materials are the same regarding the materials, with slight variations possible depending on the product size.

The product weights are 16 kg (min.), 55 kg (max.), and 29 kg (representative). The finished products are packed on a pallet. Average is three product per pallet, but it varies 1-5.

LCA SOFTWARE AND BIBLIOGRAPHY

This EPD has been created using One Click LCA EPD Generator. The LCA and EPD have been prepared according to the reference standards and ISO 14040/14044. The EPD Generator uses Ecoinvent v3.8, Plastics Europe, Federal LCA Commons and One Click LCA databases as sources of environmental data.





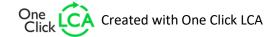


ENVIRONMENTAL IMPACT DATA

CORE ENVIRONMENTAL IMPACT INDICATORS – EN 15804+A2, PEF

Impact category	Unit	A1	A2	А3	A1-A3	A4	A5	B1	B2	В3	B4	B5	В6	В7	C1	C2	С3	C4	D
GWP – total ¹⁾	kg CO₂e	8,62E+00	6,35E-02	5,44E-01	9,23E+00	5,27E-02	2,37E-01	MND	MNR	4,73E-03	1,43E-02	3,29E-01	-4,18E+00						
GWP – fossil	kg CO₂e	8,51E+00	6,35E-02	7,60E-01	9,34E+00	5,27E-02	2,28E-02	MND	MNR	4,73E-03	1,43E-02	3,29E-01	-4,09E+00						
GWP – biogenic	kg CO ₂ e	2,50E-03	0,00E+00	-2,17E-01	-2,14E-01	0,00E+00	2,14E-01	MND	MNR	0,00E+00	0,00E+00	0,00E+00	0,00E+00						
GWP – LULUC	kg CO ₂ e	1,03E-01	3,01E-05	3,40E-04	1,04E-01	2,06E-05	1,47E-05	MND	MNR	1,74E-06	1,77E-05	4,56E-06	-9,13E-02						
Ozone depletion pot.	kg CFC-11e	8,11E-07	1,42E-08	1,04E-07	9,30E-07	1,22E-08	1,17E-09	MND	MNR	1,09E-09	1,08E-09	1,13E-09	-4,75E-07						
Acidification potential	mol H⁺e	5,24E-02	3,55E-04	1,52E-03	5,42E-02	2,15E-04	9,32E-05	MND	MNR	2,00E-05	1,15E-04	1,30E-04	-2,63E-02						
EP-freshwater ²⁾	kg Pe	2,69E-03	6,38E-07	7,58E-06	2,70E-03	3,75E-07	7,38E-07	MND	MNR	3,84E-08	7,20E-07	1,54E-07	-6,08E-04						
EP-marine	kg Ne	8,21E-03	1,04E-04	3,57E-04	8,67E-03	6,41E-05	2,78E-05	MND	MNR	5,95E-06	2,80E-05	6,63E-05	-2,94E-03						
EP-terrestrial	mol Ne	8,38E-02	1,15E-03	3,71E-03	8,87E-02	7,07E-04	2,79E-04	MND	MNR	6,57E-05	2,76E-04	6,31E-04	-3,27E-02						
POCP ("smog") ³)	kg NMVOCe	3,75E-02	3,46E-04	1,22E-03	3,90E-02	2,17E-04	8,83E-05	MND	MNR	2,10E-05	7,51E-05	1,53E-04	-1,27E-02						
ADP-minerals & metals ⁴)	kg Sbe	1,34E-04	1,70E-07	3,21E-06	1,37E-04	1,82E-07	1,42E-07	MND	MNR	1,11E-08	9,90E-07	7,81E-08	-2,11E-05						
ADP-fossil resources	MJ	1,09E+02	9,49E-01	1,28E+01	1,23E+02	7,83E-01	2,02E-01	MND	MNR	7,11E-02	1,60E-01	1,07E-01	-5,94E+01						
Water use ⁵⁾	m³e depr.	-1,26E+01	5,20E-03	1,21E-01	-1,25E+01	3,61E-03	1,61E-02	MND	MNR	3,19E-04	4,00E-03	1,06E-02	-3,45E-01						

¹⁾ GWP = Global Warming Potential; 2) EP = Eutrophication potential. Required characterisation method and data are in kg P-eq. Multiply by 3,07 to get PO4e; 3) POCP = Photochemical ozone formation; 4) ADP = Abiotic depletion potential; 5) EN 15804+A2 disclaimer for Abiotic depletion and Water use and optional indicators except Particulate matter and Ionizing radiation, human health. The results of these environmental impact indicators shall be used with care as the uncertainties on these results are high or as there is limited experience with the indicator.







ADDITIONAL (OPTIONAL) ENVIRONMENTAL IMPACT INDICATORS - EN 15804+A2, PEF

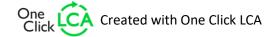
Impact category	Unit	A1	A2	А3	A1-A3	A4	A5	B1	B2	В3	B4	B5	В6	В7	C1	C2	С3	C4	D
Particulate matter	Incidence	9,60E-08	6,74E-09	1,56E-08	1,18E-07	4,67E-09	1,47E-09	MND	MNR	5,46E-10	1,54E-09	7,30E-10	-2,58E-07						
Ionizing radiation ⁶⁾	kBq 11235e	2,01E-01	5,32E-03	1,70E-02	2,24E-01	4,07E-03	1,12E-03	MND	MNR	3,40E-04	2,26E-03	4,29E-04	-4,19E-01						
Ecotoxicity (freshwater)	CTUe	3,53E+01	8,27E-01	5,25E+00	4,14E+01	6,54E-01	7,27E-01	MND	MNR	6,37E-02	1,23E+00	7,22E-01	-8,06E+01						
Human toxicity, cancer	CTUh	2,72E-09	2,60E-11	5,70E-10	3,31E-09	1,99E-11	8,19E-11	MND	MNR	1,57E-12	2,77E-11	1,65E-11	-8,10E-09						
Human tox. non-cancer	CTUh	4,74E-08	8,26E-10	4,16E-09	5,23E-08	6,63E-10	7,26E-10	MND	MNR	6,33E-11	7,50E-10	5,74E-10	5,18E-08						
SQP ⁷⁾	-	7,35E+00	9,71E-01	2,95E+01	3,78E+01	5,76E-01	8,06E-02	MND	MNR	8,20E-02	5,88E-01	9,88E-02	-4,94E+00						

⁶⁾ EN 15804+A2 disclaimer for lonizing radiation, human health. This impact category deals mainly with the eventual impact of low-dose ionizing radiation on human health of the nuclear fuel cycle. It does not consider effects due to possible nuclear accidents, occupational exposure nor due to radioactive waste disposal in underground facilities. Potential ionizing radiation from the soil, from radon and from some construction materials is also not measured by this indicator; 7) SQP = Land use related impacts/soil quality.

USE OF NATURAL RESOURCES

Impact category	Unit	A1	A2	А3	A1-A3	A4	A5	B1	B2	В3	B4	B5	В6	В7	C1	C2	С3	C4	D
Renew. PER as energy ⁸⁾	MJ	3,26E+01	1,72E-02	6,01E+00	3,86E+01	1,10E-02	1,62E-02	MND	MNR	8,08E-04	2,70E-02	4,28E-03	-2,41E+01						
Renew. PER as material	MJ	1,50E+00	0,00E+00	1,88E+00	3,38E+00	0,00E+00	-1,88E+00	MND	MNR	0,00E+00	0,00E+00	-1,50E+00	0,00E+00						
Total use of renew. PER	MJ	3,41E+01	1,72E-02	7,89E+00	4,20E+01	1,10E-02	-1,86E+00	MND	MNR	8,08E-04	2,70E-02	-1,49E+00	-2,41E+01						
Non-re. PER as energy	MJ	1,40E+02	9,49E-01	1,22E+01	1,53E+02	7,83E-01	1,97E-01	MND	MNR	7,11E-02	1,60E-01	1,07E-01	-5,94E+01						
Non-re. PER as material	MJ	1,19E+00	0,00E+00	2,24E-01	1,42E+00	0,00E+00	-2,19E-01	MND	MNR	0,00E+00	0,00E+00	-1,20E+00	0,00E+00						
Total use of non-re. PER	MJ	1,41E+02	9,49E-01	1,24E+01	1,55E+02	7,83E-01	-2,18E-02	MND	MNR	7,11E-02	1,60E-01	-1,09E+00	-5,94E+01						
Secondary materials	kg	1,62E-02	3,54E-04	1,48E-02	3,13E-02	2,59E-04	1,62E-03	MND	MNR	1,98E-05	2,31E-04	7,54E-05	6,17E-01						
Renew. secondary fuels	MJ	2,12E-04	2,69E-06	5,35E-02	5,37E-02	2,84E-06	4,24E-06	MND	MNR	1,98E-07	1,74E-05	3,26E-06	-5,04E-05						
Non-ren. secondary fuels	MJ	7,04E-10	0,00E+00	0,00E+00	7,04E-10	0,00E+00	0,00E+00	MND	MNR	0,00E+00	0,00E+00	0,00E+00	0,00E+00						
Use of net fresh water	m³	2,02E-01	1,48E-04	2,84E-03	2,05E-01	9,88E-05	6,91E-05	MND	MNR	9,23E-06	1,12E-04	4,44E-04	-2,59E-02						

⁸⁾ PER = Primary energy resources.








END OF LIFE – WASTE

Impact category	Unit	A1	A2	А3	A1-A3	A4	A5	B1	B2	В3	B4	В5	В6	В7	C1	C2	С3	C4	D
Hazardous waste	kg	2,16E-01	1,44E-03	1,73E-02	2,34E-01	8,91E-04	3,94E-03	MND	MNR	9,33E-05	1,42E-03	1,47E-03	-1,10E+00						
Non-hazardous waste	kg	4,13E+00	2,69E-02	2,90E-01	4,45E+00	1,57E-02	1,76E-01	MND	MNR	1,54E-03	4,33E-02	1,66E-01	-9,94E+00						
Radioactive waste	kg	1,01E-03	6,41E-06	1,18E-05	1,03E-03	5,38E-06	5,29E-07	MND	MNR	4,77E-07	9,02E-07	1,58E-07	-3,33E-04						

END OF LIFE – OUTPUT FLOWS

Impact category	Unit	A1	A2	А3	A1-A3	A4	A5	B1	B2	В3	B4	В5	В6	В7	C1	C2	С3	C4	D
Components for re-use	kg	0,00E+00	0,00E+00	0,00E+00	0,00E+00	0,00E+00	0,00E+00	MND	MNR	0,00E+00	0,00E+00	0,00E+00	0,00E+00						
Materials for recycling	kg	2,19E-01	0,00E+00	9,65E-02	3,16E-01	0,00E+00	0,00E+00	MND	MNR	0,00E+00	7,52E-01	0,00E+00	0,00E+00						
Materials for energy rec	kg	4,49E-03	0,00E+00	0,00E+00	4,49E-03	0,00E+00	1,52E-01	MND	MNR	0,00E+00	0,00E+00	0,00E+00	0,00E+00						
Exported energy	MJ	2,07E-01	0,00E+00	0,00E+00	2,07E-01	0,00E+00	1,74E+00	MND	MNR	0,00E+00	0,00E+00	2,49E-01	0,00E+00						







VERIFICATION STATEMENT

VERIFICATION PROCESS FOR THIS EPD

This EPD has been verified in accordance with ISO 14025 by an independent, third-party verifier by reviewing results, documents and compliancy with reference standard, ISO 14025 and ISO 14040/14044, following the process and checklists of the program operator for:

- This Environmental Product Declaration
- The Life-Cycle Assessment used in this EPD
- The digital background data for this EPD

Why does verification transparency matter? Read more online This EPD has been generated by One Click LCA EPD generator, which has been verified and approved by the EPD Hub.

THIRD-PARTY VERIFICATION STATEMENT

I hereby confirm that, following detailed examination, I have not established any relevant deviations by the studied Environmental Product Declaration (EPD), its LCA and project report, in terms of the data collected and used in the LCA calculations, the way the LCA-based calculations have been carried out, the presentation of environmental data in the EPD, and other additional environmental information, as present with respect to the procedural and methodological requirements in ISO 14025:2010 and reference standard.

I confirm that the company-specific data has been examined as regards plausibility and consistency; the declaration owner is responsible for its factual integrity and legal compliance.

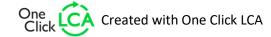
I confirm that I have sufficient knowledge and experience of construction products, this specific product category, the construction industry, relevant standards, and the geographical area of the EPD to carry out this verification.

I confirm my independence in my role as verifier; I have not been involved in the execution of the LCA or in the development of the declaration and have no conflicts of interest regarding this verification.

Lucas Pedro Berman, as an authorized verifier acting for EPD Hub Limited 01.12.2024











ANNEX

To apply environmental results to products of different sizes, please multiply the results above with the mass of products listed below

Product	Size mm	Weight kg
Orivent 70 Wall hatch Smallest	590x590	16
Orivent 70 Wall hatch Most sold one	990x990	29
Orivent 70 Wall hatch Biggest	1990x1190	55

